Send Orders for Reprints to reprints@benthamscience.ae

1

The Open Cybernetics & Systemics Journal, 2016, 10, 1-12



# Watermark Detection in NSCT-Domain

Hongbo Bi<sup>\*</sup>, Ying Liu, Yanliang Ge, Yubo Zhang and Mengmeng Wu

School of Electrical Information Engineering, Northeast Petroleum University, Daqing 163318, China

Abstract: In this paper, we presented a Rao hypothesis detector by modeling Cauchy distribution for the NonSubsampled Contourlet Transform (NSCT) subband coefficients in the field of additive spread spectrum image watermarking. Firstly, the NSCT subband coefficients were modeled following the Cauchy distributions. Secondly, a blind Rao test watermark detector was derived in the NSCT domain. Finally, the robustness of the proposed watermarking scheme was evaluated. Experimental results show that the proposed Rao detector guarantees the lowest probability of miss under the given probability of false alarm.

Keywords: Blind detector, cauchy distribution, NSCT, rao hypothesis test.

# **1. INTRODUCTION**

In the past decades, watermarking has become one of the most active research fields and has received a great deal of attention not only in the academic community but also in the industry for its supply of an effective solution to the intellectual copyright protection for digital media.

Watermarking strategy is accomplished by embedding digital information (watermark) in original multimedia content (host), mostly without affecting the perceptual quality of original data greatly.

Additive watermarking in the transform domain is the simplest and commonly used way, since it can enhance the robustness against attacks or control the perceptive quality.

Many approaches for additive watermarks implemented in Discrete Cosine Transformation (DCT) domain, which can concentrate the whole energy of the host signal in fewer coefficients, have been proposed in literature so far [1, 2]. Many directional image representations have been proposed in the recent years, which include the dual tree complex wavelets, bandlets, contourlets and NonSubsampled Contourlet Transform (NSCT) [3 - 6].

At the receiving end, watermark could be detected or extracted from watermarked (maybe attacked) images to declare the legal ownership. Blind watermark detection is a crucial part of a watermarking system and various optimal transform-based methods have been proposed in the literatures [7 - 10].

Various models have been developed to account for non-Gaussian behavior of image statistics. For the additive watermarking problem, Generalized Gaussian Distribution (GGD) [11, 12] has been widely adopted in all these years by many researchers. Recently, Cauchy distribution, [13, 14] has been an alternative solution applicable to the same problem.

In this work, we first modeled the statistical property of NSCT coefficients using different distributions. Furthermore, we derived the Rao hypothesis test detector, which can give the better performance without any prior knowledge of the embedding strength factor. Finally, the robustness of the proposed watermarking scheme againstattacks was verified. The rest of the paper is organized as follows. In Section II, we give the overview of the model of watermarking from the view of the communication system and the asymptotically optimum detection is derived. We modeled the statistical modeling of the NSCT coefficients using different probability distribution functions

<sup>\*</sup> Address correspondence to this author at the School of Electrical Information Engineering, Northeast Petroleum University, Daqing 163318, China; E-mail:bihongbo@hotmail.com

in Section III. In Section IV, we derived the Rao statistics for Cauchy distribution and proposed detection statistics for additive watermarking. Section V is devoted to the evaluation of the performance of the proposed approach in terms of invisibility and robustness for various settings. Finally, the main contributions of this work are summarized in Section VI where some suggestions for future research are also outlined.

## 2. MODELING THE WATERMARKING SYSTEM

## 2.1. Modeling Watermarking as a Communication System

Some researchers modeled the watermarking as the communication system. Embedding watermark process is considered as the signal transmitter. The watermark can be seen as the signal to be transmitted, the host can be seen as the noise, any operations to the watermarking system (*e.g.* compression, noising, *etc.*) can be modeled as the communication channel, and the detection of the embedded watermark corresponds to the detection of signal with the presence of noise at the receiver in the communication scenario.

Fig. (1) shows a schematic overview of the watermarking system configuration. Our emphasis is about the information detecting issue and in particular on blind detection of the transmitted watermark, which means we need to determine whether the watermark is present or not without reference to the original host information.

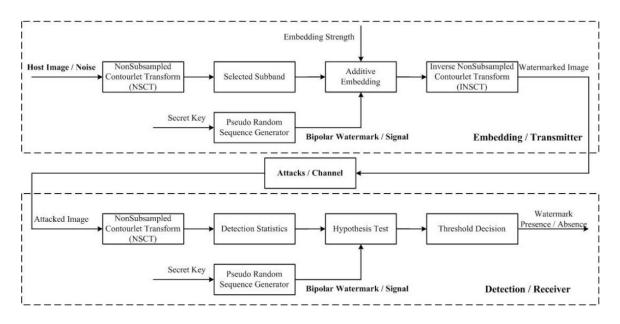


Fig. (1). Schematic overview of the watermarking system.

In our configuration, the host data acts as the interference to the watermark signal. Hence, as for the signal detection, modeling the host signal is very crucial. Transform domains (such as the DWT domain, the Contourlet Transform domain and NSCT domain) facilitate selection of significant signal components and locations for embedding the watermark. We follow the additive embedding strategy throughout this paper, which has been researched in the literatures in the past few years and variety of detectors has been proposed which are based on the particular statistical model for the host transform coefficients [15, 16].

#### 2.2. Modeling Watermarking Detection as a Signal Detection Problem

To deduce the different signal detection strategies for additive spread spectrum watermarking scheme, we start with the classic Neyman-Pearson detection approach. It is worth noting that even we have the knowledge of the embedding strength at the detecting end, sometimes the host parameters are still unknown and have to be estimated from the received watermarked images. Therefore, we exploit the estimate-and-plug methods.

Suppose that the transform coefficients of the host are referred to as  $X_1, X_2, ..., X_N$ , which follow certain statistical distribution. For the additive spread spectrum watermarking, we assume that watermark W, denoted by  $W_1, W_2, ..., W_N$ ,

#### Watermark Detection in NSCT-Domain

which follows an equally probable uniform distribution with bipolar values of  $\{-1,+1\}$ , so the corresponding probability function of can be written as

$$p_{w}(x) = \begin{cases} 0.5, & x = 1\\ 0.5, & x = -1\\ 0, & others \end{cases}$$
(1)

The watermark signal is generated by a Pseudo-Random Number Generator (PRNG) with a private seed as the secret key K. The rule for additive embedding can be formulated as

$$y_i = x_i + \alpha \cdot w_i \tag{2}$$

Where  $\alpha > 0$  denotes the embedding strength and denotes y<sub>i</sub> the watermarked transform coefficients.

In terms of hypothesis testing, we can state the null-hypothesis ( $\mathcal{H}_0$ ) and alternative hypothesis ( $\mathcal{H}_1$ ) as

$$\mathcal{H}_0: \mathbf{y}_i = \mathbf{x}_i \text{ (watermark not existed)}$$
 (3)

$$\mathcal{H}_1: \mathbf{y}_i = \mathbf{x}_i + \alpha \cdot \mathbf{w}_i \text{ (watermark existed)}$$
(4)

Which is equivalent to the (two-sided) parameter test

$$\mathcal{H}_0: \alpha = 0 \text{ (watermark not existed)}$$
 (5)

$$\mathcal{H}_1: \alpha \neq 0$$
 (watermark existed) (6)

In the rare case that the p.d.f.s (probability distribution functions) under both hypotheses can be completely specified, we can easily deduce a Neyman-Pearson (NP) detector which is optimal in the sense that it maximizes the probability of detection under a given probability of false alarm. Suppose that  $p(x; \Theta_{\mathcal{H}_0})$  and  $p(x; \Theta_{\mathcal{H}_1})$  denote the p.d.f.s under  $\mathcal{H}_0$  and  $\mathcal{H}_1$ , respectively, then according to the Neyman-Pearson criterion, we get the Likelihood Ratio Test (LRT) with threshold  $\gamma$ , which implies that the optimal detector favors  $\mathcal{H}_1$  if

$$T_{L}(x) = \frac{p(x;\Theta_{\mathcal{H}_{1}})}{p(x;\Theta_{\mathcal{H}_{0}})} > \gamma$$
(7)

The terms  $\Theta_{\mathcal{H}_0}$  and  $\Theta_{\mathcal{H}_1}$  denote the fully specified parameter vector(s) of the noise model under  $\mathcal{H}_0$  and  $\mathcal{H}_1$ , respectively.

In case we can deduce the distribution of the detection statistic  $T_L(X)$  under  $\mathcal{H}_0$ , it is straight forward to determine a suitable threshold for a fixed probability of false alarm  $P_f$  as

$$\gamma = \inf\{(1 - \mathcal{F}(\mathbf{x})) > P_f\}$$
(8)

Where  $\mathcal{F}(x)$  denotes the distribution function of  $T_L(X)$  under  $\mathcal{H}_{0}$ .

In order to constrain the probability of false alarm, the Neyman-Pearson test requires that the distribution of the detection statistic under  $\mathcal{H}_0$  does not depend on any unknown parameters. However, as a matter of fact, the embedding strength  $\alpha$  as well as the distribution parameters of the assumed host data model might be unknown to the detector. Therefore, it is more realistic that we have to estimate the unknown parameters from the received watermarked media.

When we cannot completely specify the host data distribution under both hypotheses, we have to utilize the composite hypothesis testing approaches.

The Rao hypothesis test is a commonly used approach to solve the problem of composite hypothesis test.

#### 4 The Open Cybernetics & Systemics Journal, 2016, Volume 10

The Rao test favors  $\mathcal{H}_1$  in case

$$T_{RAO} = \frac{\partial \log p(x;\Theta)}{\partial \alpha} \Big|_{\Theta = \widehat{\Theta}}^{T} \left[ I(\widehat{\Theta}) \right]_{\alpha \alpha}^{-1} \frac{\partial \log p(x;\Theta)}{\partial \alpha} \Big|_{\Theta = \widehat{\Theta}} > \gamma$$
(9)

Where  $\widehat{\Theta} = [\widehat{\alpha} \,\widehat{\theta}_{s,\mathcal{H}_0}]$  denotes the ML estimates under,  $\mathcal{H}_0$ , *e.g.*  $\widehat{\Theta} = [0 \,\widehat{\theta}_{s,\mathcal{H}_0}]$  for a general parameter vector. Further, the term  $[I(\Theta)]_{\alpha\alpha}^{-1}$  is given by

$$[I(\Theta)]_{\alpha\alpha}^{-1} = \left(I_{\alpha\alpha}(\Theta) - I_{\alpha\theta_s}(\Theta)I_{\theta_s\theta_s}^{-1}(\Theta)I_{\theta_s\alpha}(\Theta)\right)^{-1}$$
(10)

Where  $1_{\alpha,\alpha}$ ,  $1_{\alpha,\beta}$ ,  $1_{\theta_{\beta,\alpha}}$  and  $1_{\theta_{\beta,\beta}}$  denote the partitions of the Fisher information matrix, which are defined by

$$I_{\alpha\alpha} = \mathbb{E}\left[\frac{\partial \log p}{\partial \alpha} \frac{\partial \log p}{\partial \alpha}\right]$$
(11)

$$I_{\alpha\theta_{s}} = \mathbb{E}\left[\frac{\partial \log p}{\partial \alpha} \frac{\partial \log p}{\partial \theta_{s}}\right]$$
(12)

$$I_{\theta_{S}\alpha} = \mathbb{E}\left[\frac{\partial \log p}{\partial \theta_{S}} \frac{\partial \log p}{\partial \alpha}\right]$$
(13)

$$I_{\theta_{S}\theta_{S}} = \mathbb{E}\left[\frac{\partial \log p}{\partial \theta_{S}} \frac{\partial \log p}{\partial \theta_{S}}\right]$$
(14)

It is well-known that the detection statistic  $T_{\mbox{\tiny RAO}}$  asymptotically follows

$$T_{RAO} \sim \begin{cases} \chi_1^2, & \mathcal{H}_0 \\ \chi_1^2(\lambda), & \mathcal{H}_1 \end{cases}$$
(15)

Where  $X_{1}^{2}$  denotes a Chi-Square distribution with one degree of freedom and  $X_{1}^{2}(\lambda)$  denotes a non-central Chi-Square distribution with one degree of freedom and non-centrality parameter  $\lambda$ 

$$\lambda = \alpha^2 \left[ I_{\alpha\alpha}(0,\theta_s) - I_{\alpha\theta_s}(0,\theta_s) I_{\theta_s\theta_s}^{-1}(0,\theta_s) I_{\theta_s\alpha}(0,\theta_s) \right]$$
(16)

We see that the Rao test leads to a Constant False-Alarm Rate (CFAR) detector since the detection statistic distribution under  $\mathcal{H}_0$  does not depend on any parameters, which avoids parameters estimation of the embedding strength  $\alpha$ . Hence, no matter what host data model we construct, the threshold needs to be calculated only once, resulting in decrease of the computational efforts.

#### 3. Modeling the NSCT Subband Coefficients as Statistical Distribution

Non subsampled Contourlet Transform (NSCT) is a flexible multi-scale, multi-directional, and shift-invariant version for images representation originated from Contourlet Transform.

We discuss the statistical models of NSCT coefficients, and in particular, we take a closer look into the characteristic distributions which arise in some cases of natural images.

Fig. (2) illustrates the histogram of finest subband coefficients of NSCT. As we can see, the coefficients are distributed with sharp peak at zero point and heavy tails at each side of the peak. Fig. (2) also shows the corresponding p.d.f.s of fitted GGDs and Cauchy p.d.f.s to the same NSCT subband coefficients.

As illustrated by the visual GoF in Fig. (2), we conclude the Cauchy distribution can be the better choice for modeling the NSCT subband coefficients compared to the GGD.

# 4. HYPOTHESIS TEST DETECTOR FOR NSCT SUBBAND COEFFICIENTS

## 4.1. Rao Hypothesis Test Detector for NSCT Subband Coefficients following Cauchy Distribution

Nikolaidis *et al.* derived a watermark detector for additive spread spectrum watermarks exploiting Rao test in the DWT domain, which considered DWT coefficients as GGD variants [2].

One of our main contributions is to derive a suboptimal watermark detector for host signal following Cauchy distribution, resulting in less computation for the ML estimation of the parameters and no need for the presence of embedding strength on the receiving end.

As we verified before, the Cauchy distribution is a reasonable model for NSCT subband coefficients. Furthermore, its parameter estimation can be performed efficiently.

In the first step, we derive the first term of the detection statistic in equation (9) and plug in the p.d.f. of the Cauchy distribution of equation

$$\frac{\partial \text{logp}(\mathbf{x};\Theta)}{\partial \alpha} = \sum_{i=1}^{N} \frac{\partial \text{logp}(\mathbf{y}_{i} - \alpha \cdot \mathbf{w}_{i};\gamma)}{\partial \alpha} = \sum_{i=1}^{N} \frac{2\mathbf{w}_{i}(\mathbf{y}_{i} - \alpha \cdot \mathbf{w}_{i})}{\gamma^{2} \left(1 + \frac{(\mathbf{y}_{i} - \alpha \cdot \mathbf{w}_{i})^{2}}{\gamma^{2}}\right)}$$
(17)

and

$$\left[\frac{\partial \log p(\mathbf{x};\boldsymbol{\Theta})}{\partial \alpha}\right]^{2} \Big|_{\boldsymbol{\Theta}=\widehat{\boldsymbol{\Theta}}} = 4 \left[\sum_{i=1}^{N} \frac{y_{i} w_{i}}{\widehat{\gamma}^{2} + y_{i}^{2}}\right]^{2}$$
(18)

Plugging in the ML estimate under  $\mathcal{H}_0$ , we get the second term

$$\left(I_{\alpha\alpha}(\Theta)\right)^{-1} = \frac{2\hat{\gamma}^2}{N}$$
(19)

Then, we combine above results, and get the following expression for the detection statistic of Rao hypothesis test conditioned on Cauchy host signal

$$T_{\text{RAO-Cauchy}}(y) = \frac{8\hat{\gamma}^2}{N} \left[ \sum_{i=1}^{N} \frac{y_i w_i}{\hat{\gamma}^2 + y_i^2} \right]^2$$
(20)

# 4.2. Other Hypothesis Test Detectors

Similarly, we derived some other commonly used hypothesis test detectors.

Rao with Generalized Gaussian Distribution (Rao-GGD)

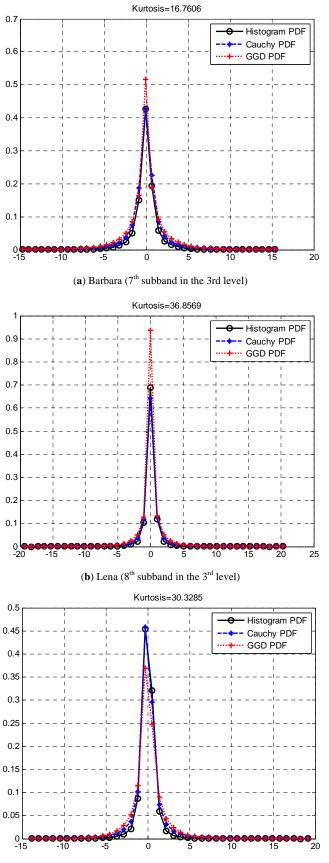
Nikolaidis *et al.* first proposed to use a Rao hypothesis test to replace the LRT detector [2]. The detection statistic of Rao test assuming GGD host signal is given by

$$T_{RAO-GGD}(y) = \frac{\left(\sum_{i=1}^{N} sgn(y_i)w_i |y_i|^{\hat{c}-1}\right)^2}{\sum_{i=1}^{N} |y_i|^{2\hat{c}-2}}$$
(21)

LRT with Generalized Gaussian Distribution (LRT-GGD)

This detector was introduced by Hernández *et al.* based on the LRT and a Generalized Gaussian host signal noise model [1]. The detection statistic is given by

$$T_{LRT-GGD}(y) = \hat{a}^{\hat{c}} \sum_{i=1}^{N} (|y_i|^{\hat{c}} - |y_i - \alpha w_i|^{\hat{c}})$$
(22)



(c) Peppers (4<sup>th</sup> subband in the 3<sup>rd</sup> level)

Fig. (2). Good of fitness for NSCT subband coefficients.

#### Watermark Detection in NSCT-Domain

Where the distribution parameters and are estimated from the received signal without caring whether a watermark is present or not.

LRT with Cauchy Distribution (LRT-Cauchy)

This detector was introduced by Briassouli *et al.* as an extension of the LRT-GGD detector [15]. The host signal noise is modeled by a Cauchy distribution and the detection statistic is given as

$$T_{LRT-Cauchy}(y) = \sum_{i=1}^{N} \log(\frac{\hat{\gamma}^2 + y_i}{\hat{\gamma}^2 + (y_i - \alpha w_i)^2})$$
(23)

From the derived detection statistics, we can see that the Rao detector does not need the information about embedding strength, as we declared before, which simplifies the realization of blind detecting the watermark.

## 5. EXPERIMENTAL RESULTS

To evaluate a comparative performance of various detectors for additive image watermarking in NSCT domain, a great deal of experiments with different images have been carried out to investigate the imperceptibility of the embedded watermark as well as the robustness of the proposed method against attacks. We embedded the watermark with the same size as the host images, which come from the standard image datasets of 256\*256 bits. As a result, the watermark is 65536-bitlong.

We implement the following detectors combination for additive spread spectrum watermarking: the naming convention is that the first part of the name denotes the type of hypothesis test and the second part denotes the host signal statistical model.

First of all, we test the visual quality of the watermarked images, as listed in Table 1.

#### Table 1. Visual quality for various images.

Image	PSNR
Barbara	53.99
Lena	54.97
Peppers	55.14

As we can see, the PSNRs are rather high. The images are indistinguishable with high PSNR values, thus showing the effectiveness of the additive NSCT watermarking in terms of the invisibility of the watermark.

Secondly, we analyze the performance of our detectors in the absence of attacks. (see Fig. 3). We determine the experimental receiver operating characteristics (ROC) curves by running 1000 randomly generated watermarks (simulating the  $\mathcal{H}_1$  hypothesis).

We examined the performance of ROC, where probability of miss varies with the probability of false alarm. It should be noted that the probability of miss is expected to be kept at a relatively low level for a predefined probability of false alarm to increase the reliability of detection.

It is seen that the Rao detector with Cauchy distribution yields a performance which is much better than others as evidenced by a lower probability of miss for any given value of false alarm.

The image received by the watermark detector might have been subjected to image processing operations. Consequently, we analyzed the robustness of the detectors against various attacks using the same set of images. Similarly, we determine the experimental ROC curves by running 1000 randomly generated watermarks.

The robustness of the proposed detector under JPEG compression is now investigated and the watermarked images are compressed by JPEG with compression quality factor of 70. Fig. (4) shows the averaged ROC curves obtained using various detectors.

The figure shows that the proposed Rao-Cauchy detectors are slightly less robust than LRT-Cauchy and LRT-GGD at the low level of probability of miss, but more robust against JPEG compression than the others at much higher level probability of miss, especially when it is higher than 10<sup>-3</sup>.

The performance against the random noise attack is also tested. Fig. (5) shows the averaged ROC curves for various detectors.

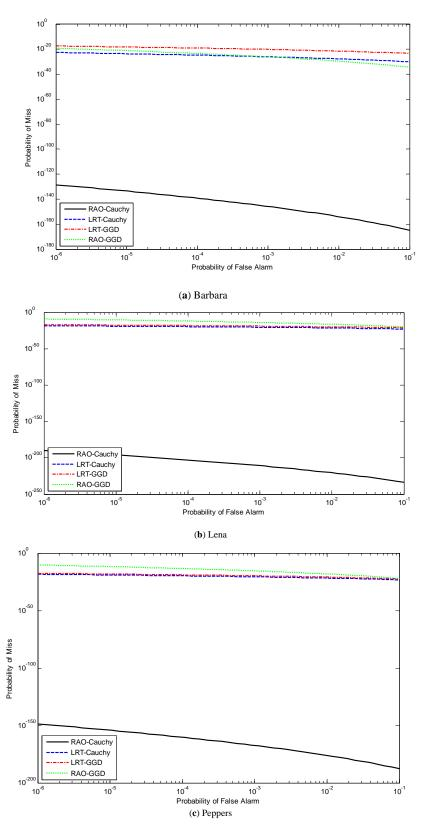


Fig. (3). Performance evaluation of ROC.

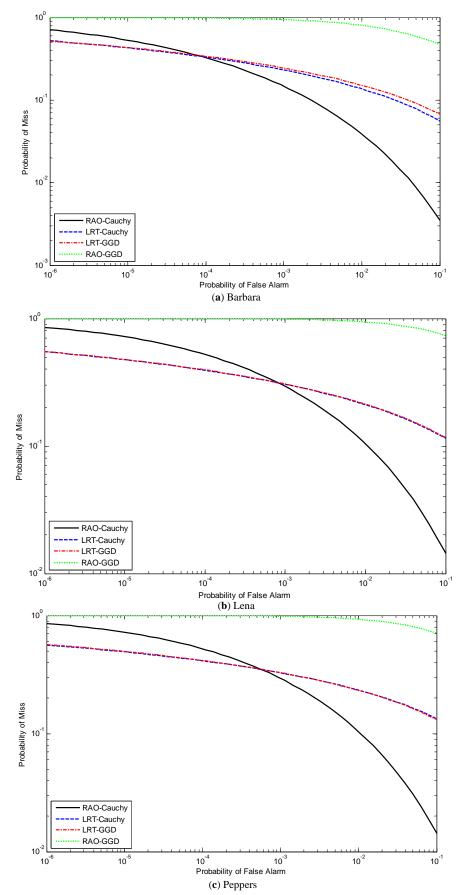


Fig. (4). Performance evaluation of ROC under JPEG compression attack with the quality of 70.

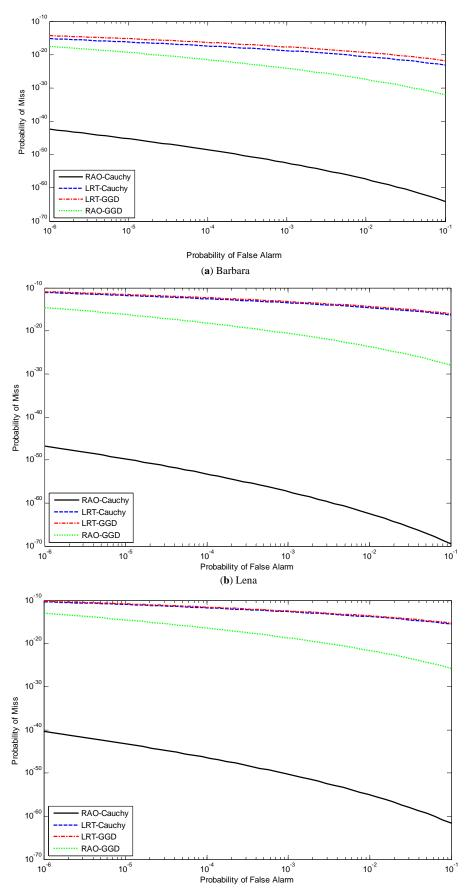


Fig. (5). Performance evaluation of ROC under random noise attack with 10.

Fig. (5) shows that the proposed Rao-Cauchy detectors are much more robust against random noise than the others by providing lower probability of miss also.

From all of results mentioned above, we conclude that the Rao hypothesis test for NSCT subband coefficients following Cauchy statistical distribution model might be more robust and a better choice for detecting the additive spread spectrum image watermarking.

# CONCLUSION

In this paper, we proposed a blind detection approach for additive spread spectrum image watermarking scheme in the NSCT domain.

We first studied the suitability of the statistical distributions in modeling the NSCT coefficients of an image. The results show that the Cauchy distribution provides a more accurate fitting to the NSCT subband coefficients through a visual comparison to GGD.

Motivated by these modeling results, blind additive spread spectrum watermark detector in the NSCT domain following Cauchy distributions was designed.

The performance of the proposed detector has been evaluated in detail by conducting several experiments. The robustness of the proposed detector, using the Rao hypothesis and Cauchy p.d.f.s, against JPEG compression, random noise has been investigated and results show that the proposed detector is superior to that of other approaches.

# **CONFLICT OF INTEREST**

The authors confirm that this article content has no conflict of interest.

## ACKNOWLEDGEMENTS

This work is supported by the Heilongjiang Provincial Natural Science Foundation for Young Scholars under Grant No.QC2014C066.

## REFERENCES

- J.R. Hernández, M. Amado, and F. Pérez-González, "DCT-domain watermarking techniques for still images: detector performance analysis and a new structure", *IEEE Trans. Image Process.*, vol. 9, no. 1, pp. 55-68, 2000. [http://dx.doi.org/10.1109/83.817598] [PMID: 18255372]
- [2] A. Nikolaidis, and I. Pitas, "Asymptotically optimal detection for additive watermarking in the DCT and DWT domains", *IEEE Trans. Image Process.*, vol. 12, no. 5, pp. 563-571, 2003.
   [http://dx.doi.org/10.1109/TIP.2003.810586] [PMID: 18237932]
- I.W. Selesnick, R.G. Baraniuk, and N.G. Kingsbury, "The dual-tree complex wavelet transform", *IEEE Trans. Signal Process.*, vol. 22, no. 6, pp. 123-151, 2005.
   [http://dx.doi.org/10.1109/MSP.2005.1550194]
- [4] E. Le Pennec, and S. Mallat, "Sparse geometric image representations with bandelets", *IEEE Trans. Image Process.*, vol. 14, no. 4, pp. 423-438, 2005.
   [http://dx.doi.org/10.1109/TIP.2005.843753] [PMID: 15825478]
- [5] M.N. Do, and M. Vetterli, "The contourlet transform: an efficient directional multiresolution image representation", *IEEE Trans. Image Process.*, vol. 14, no. 12, pp. 2091-2106, 2005.
   [http://dx.doi.org/10.1109/TIP.2005.859376] [PMID: 16370462]
- [6] A.L. da Cunha, J. Zhou, and M.N. Do, "The nonsubsampled contourlet transform: theory, design, and applications", *IEEE Trans. Image Process.*, vol. 15, no. 10, pp. 3089-3101, 2006.
   [http://dx.doi.org/10.1109/TIP.2006.877507] [PMID: 17022272]
- P. Comesaña, N. Merhav, and M. Barni, "Asymptotically optimum universal watermark embedding and detection in the high-SNR regime", *IEEE Trans. Inf. Theory*, vol. 56, no. 6, pp. 2804-2815, 2010.
   [http://dx.doi.org/10.1109/TIT.2010.2046223]
- [8] A. Mairgiotis, L. Kondi, and Y. Yang, "Locally optimum detection for additive watermarking in the DCT and DWT domains through non-Gaussian distributions", In: *Proceedings of 2013 18<sup>th</sup> International Conference on Digital Signal Processing*. IEEE: Santorini, 2013, pp. 1-6. [http://dx.doi.org/10.1109/ICDSP.2013.6622794]
- M. Mundher, D. Muhamad, A. Rehman, T. Saba, and F. Kausar, "Digital watermarking for images security using discrete slantlet transform", *Appl. Math. Inf. Sci.*, vol. 8, no. 6, pp. 2823-2830, 2014.
   [http://dx.doi.org/10.12785/amis/080618]

- [10] H. Sadreazami, M.O. Ahmad, and M.N. Swamy, "A study of multiplicative watermark detection in the contourlet domain using alpha-stable distributions", *IEEE Trans. Image Process.*, vol. 23, no. 10, pp. 4348-4360, 2014. [http://dx.doi.org/10.1109/TIP.2014.2339633] [PMID: 25051554]
- Q. Cheng, and T.S. Huang, "An additive approach to transform-domain information hiding and optimum detection structure", *IEEE Trans. Multimed.*, vol. 3, no. 3, pp. 273-284, 2001.
   [http://dx.doi.org/10.1109/6046.944472]
- [12] R. Kwitt, P. Meerwald, and A. Uhl, "Blind dt-cwt domain additive spread-spectrum watermark detection", In: Proceedings of 2009 16<sup>th</sup> International Conference on Digital Signal Processing. IEEE: Santorini, 2009, pp. 1-8. [http://dx.doi.org/10.1109/ICDSP.2009.5201255]
- X. Yin, S. Peng, and X. Zhu, "Detection for multiplicative watermarking in DCT domain by cauchy model", *Lect. Notes Comput. Sci.*, vol. 7043, pp. 173-183, 2011.
   [http://dx.doi.org/10.1007/978-3-642-25243-3\_14]
- [14] R. Kwitt, P. Meerwald, and A. Uhl, "Lightweight detection of additive watermarking in the DWT-domain", *IEEE Trans. Image Process.*, vol. 20, no. 2, pp. 474-484, 2011.
   [http://dx.doi.org/10.1109/TIP.2010.2064327] [PMID: 20699210]
- [15] A. Briassouli, P. Tsakalides, and A. Stouraitis, "Hidden messages in heavy-tails: DCT-domain watermark detection using alpha-stable models", *IEEE Trans. Multimed.*, vol. 7, no. 4, pp. 700-715, 2005. [http://dx.doi.org/10.1109/TMM.2005.850970]
- [16] N. Merhav, and E. Sabbag, "Optimal watermark embedding and detection strategies under limited detection resources", *IEEE Trans. Inf. Theory*, vol. 54, no. 1, pp. 255-274, 2008.
   [http://dx.doi.org/10.1109/TIT.2007.911210]

Received: June 10, 2015

Revised: July 29, 2015

Accepted: August 15, 2015

© Bi et al.; Licensee Bentham Open.

This is an open access article licensed under the terms of the Creative Commons Attribution-Non-Commercial 4.0 International Public License (CC BY-NC 4.0) (https://creativecommons.org/licenses/by-nc/4.0/legalcode), which permits unrestricted, non-commercial use, distribution and reproduction in any medium, provided the work is properly cited.